Analyzing and Responding to Homelessnessrelated Problems

POP Conference, April 2022

Daniel Reinhard, PhD Boulder Police Department Email: <u>reinhardd@bouldercolorado.gov</u>



### Analyzing and Responding to Homeless Issues

- 1. Anchorage, Alaska:
  - Town Square Park
  - Panhandling PIT Count
- 2. Boulder, Colorado:
  - Data and Response to Homelessness




## Town Square Park

- 1. APD's CPTED Review
- 2. CAP Team / Bike Officers
- 3. Downtown Ambassadors

My Involvement:

- 1. Evaluating Space Activation to Reduce Disorder
- 2. Systematic Social Observations





2014: Sudden Removal Of Trees from Town Square Park Prompted Uproar – and Thanks.

Business owners approved

An unlikely enemy: Arborists and Horticulturists

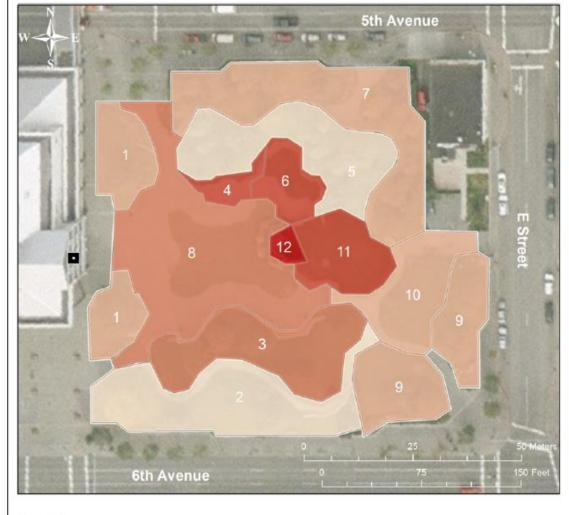




#### Legend

Primary observation point, Alaska Center for the Performing Arts

#### Figure 1. Town Square Park with zones.



#### Legend

Primary observation point, Alaska Center for the Performing Arts Crime per park zone normalized by area

Low crime

High crime

Figure 3. Choropleth map of crime and disorder in Town Square Park, normalized by area.

- 1. Provides a hiding place
- 2. Unsecured electrical outlets
- 3. Provides good vision of the rest of the park





# **Closing Thought:**

Be mindful about the media influencing interventions and activities



ing closely and taking astro. At. "There does seen to be some motant probance of picture at the

Air Force says Fairbanks is best

locale for 2 fighter soundrons.


for the Page State April 8

# Panhandling PIT Count

- 1. Hired by Non-Profit
- 2. Beautification Efforts
- 3. A very visible problem

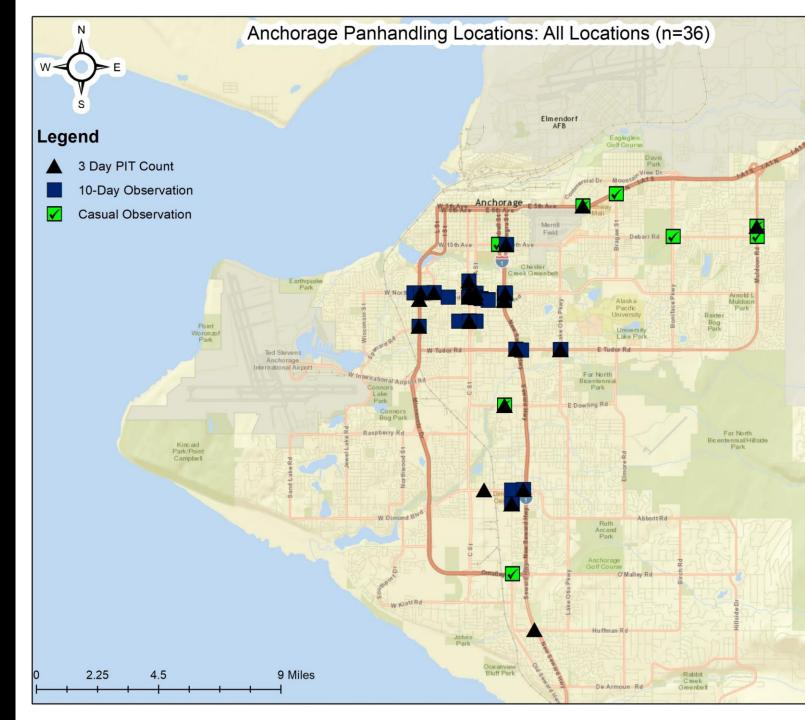








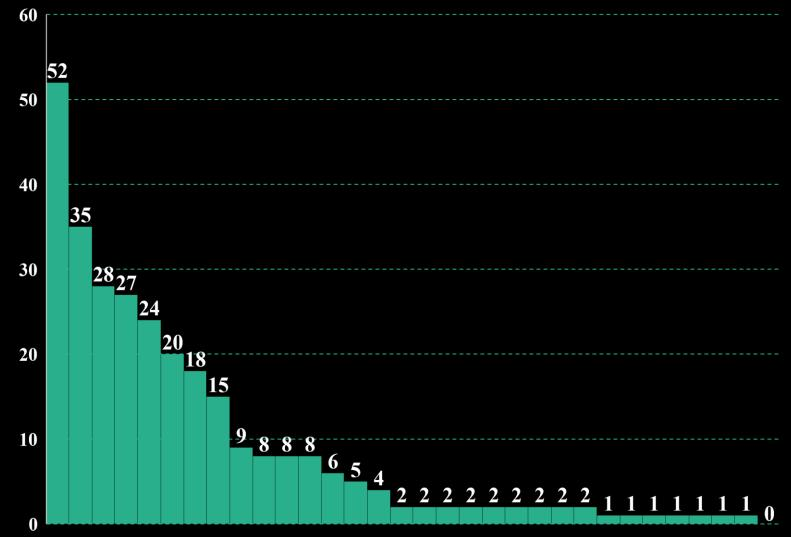
- 30 days, "casual" observations
- 10 days, systematic observations
- 3 days, PIT Counts



## Top Six locations:

- All had bench seating (retaining walls)
- By gas stations and liquor
- Centrally located

### Count of Panhandlers (n=292) by Location (n=31) 10-Day Observation and PIT Count



Closing Thought: Be Skeptical, but Open Minded about Results

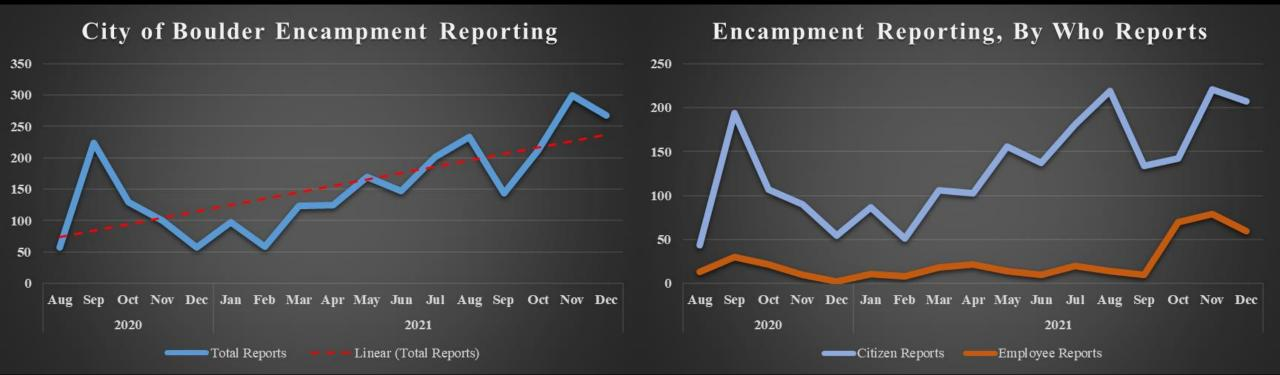
- 3-day PIT: about 16 panhandlers/day
- 10-day SSO: about 18 panhandlers/day

- Significantly different than city's homeless count
- Re-structured perceptions about the problem

## Homelessness in Boulder Colorado



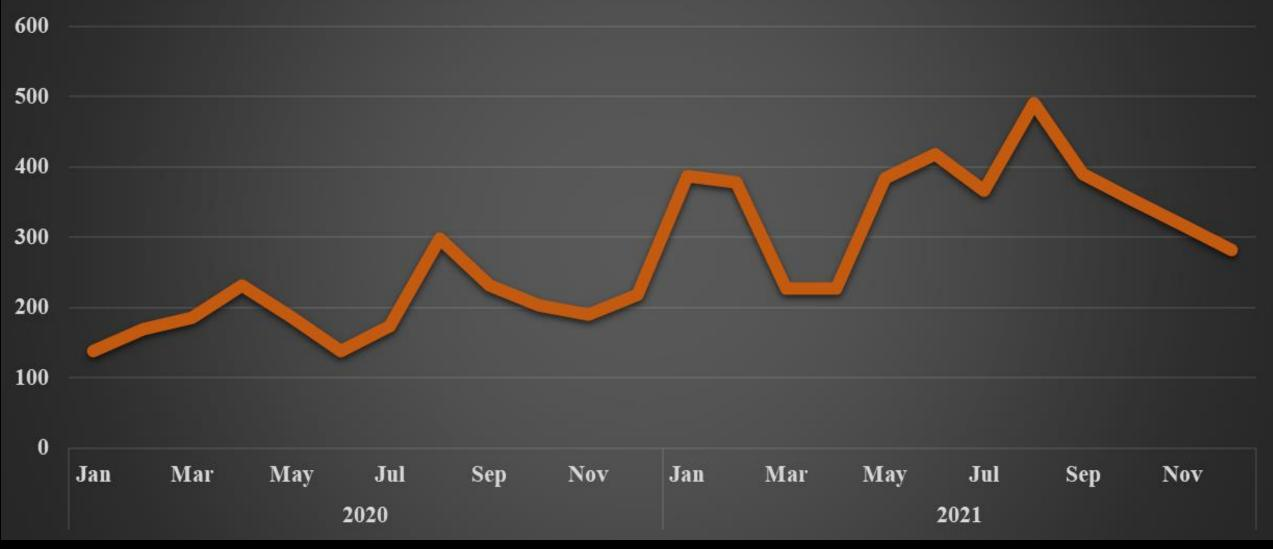
### **Encampment Reporting Tool**



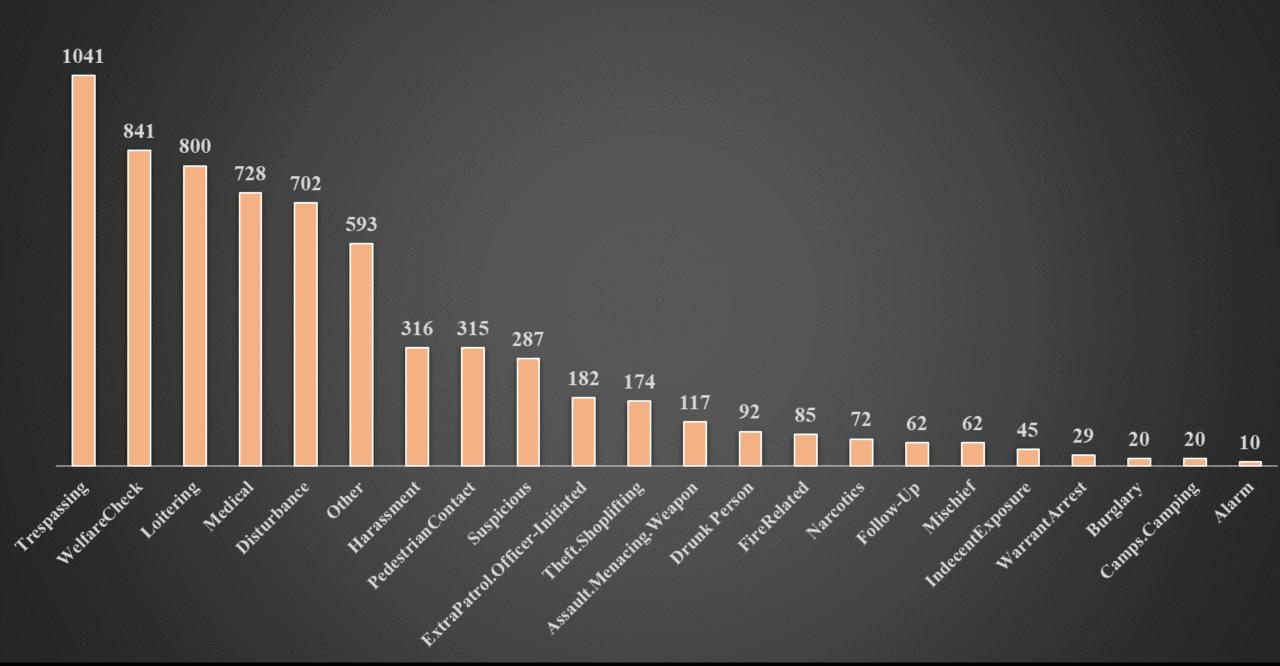
### Homeless Data at each step

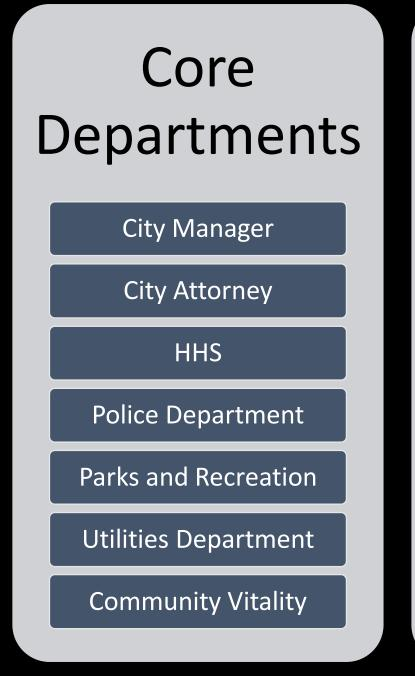


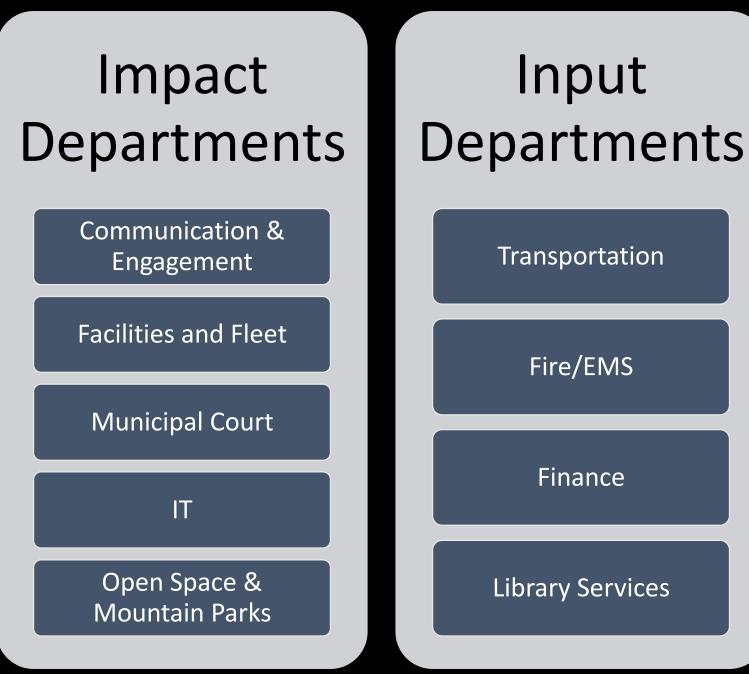
### **#HOT CAD Incidents from 2020 - 2021**



### CAD Incidents Flagged as Homeless Outreach Team, 2020-2021







# Thank you for your time. Time to transition to a Q&A

Daniel Reinhard, PhD

**Boulder Police Department** 

Email: reinhardd@bouldercolorado.gov

