
You Matter To Us

A Prevention First Response to reduce social harm and positively impact on poverty, wellbeing and education outcomes for children 0-5 years.



Senior Sergeant Mike Kingston I NZ Police Jan Dobson Senior Project Lead Joint Venture I Ministry of Education







Mike Kingston

Senior Sergeant NZ Performance and Development Manager New Zealand Police






Jan Dobson

Senior Project Lead Joint Venture You Matter to Us Lead Ministry of Education







Te Tiriti o Waitangi (The Treaty of Waitangi)

Partnership

Participation

Protection

X








The Ministry of Education

Te Uruti



New Zealand Police
Te Omeka


















Ministry of Education

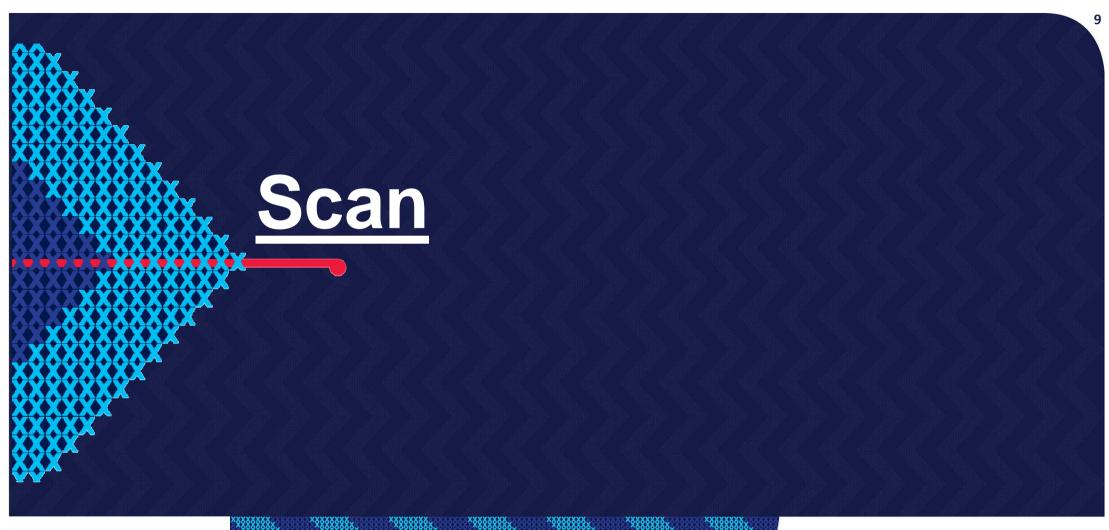
Equity and Excellence



New Zealand Police Be Safe, Feel Safe











Christchurch's Traumatic Events












- 2010 Earthquake 7.1
- 2011 Earthquake 6.3
- 2019 Terrorist Attacks

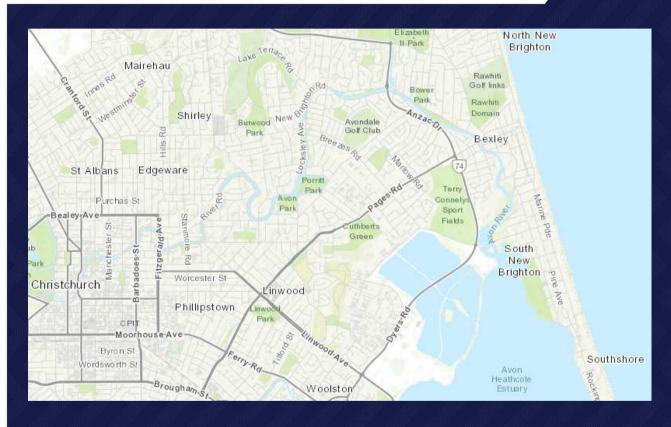






East Christchurch


SCAN



Impact on Community

- Deprivation
- Existing poverty
- Displacement
- Low paid employment
- Crime and disorder







Linwood's Traumatic Events

SCAN








Demographics of Linwood

- 25,600 people
- 28% single parent families
- 48% population live in most deprived areas
- Escalated social deprivation
- Possible re-traumatisation







Challenges in Linwood

SCAN

Early Childhood Challenges

- Child poverty
- Long term deprivation
- Increased behavioural challenges
- Disconnected community

Health and Social Services

- Poverty and deprivation
- Agencies were a symptom
- Lack of cohesion


Crime Problems

- Disorder
- Dishonesty
- Violence
- Traffic
- Youth

Calls for Service ▲ 33%

Recorded Offences **A** 15%







Community Concerns


Wilding Park Woodham Rd Linwood Cemetery Shopping Centre Linwood Park Cypiess Garden Reserve Bromley Cemetery Cemetery

SCAN

Results of NEST Survey (2015)

- 458 NEST surveys completed
 - > 74% residential respondents
 - ➤ 85% commercial respondents
- Disorderly youth
- Assaults and intimidation
- Focus on Jollie Street







Jollie Street

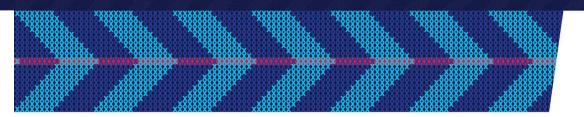
Deprivation Index Scale 1 2 3 4 5 6 7 8 9 10 (Most)

SCAN

Results of Agency Scan (2015)

- 22 Children not enrolled
- 84% of Jollie Street respondents had concerns for their safety
- 63 Social housing properties
- 9/10 Deprivation Rating







CHEERS

SCAN

ommunity

- Disorder
- Dishonesty
- > Intimidation
- > Deprivation

Harm

- Physical
- > Psychological
- > Damage
- > 84% unsafe
- > Victimisation







Expectation

➤ Police response

> Crime & disorder

Events

- ➤ 33% increase
- > Youth offenders

Recurring

- > Chronic
- > Same time/day

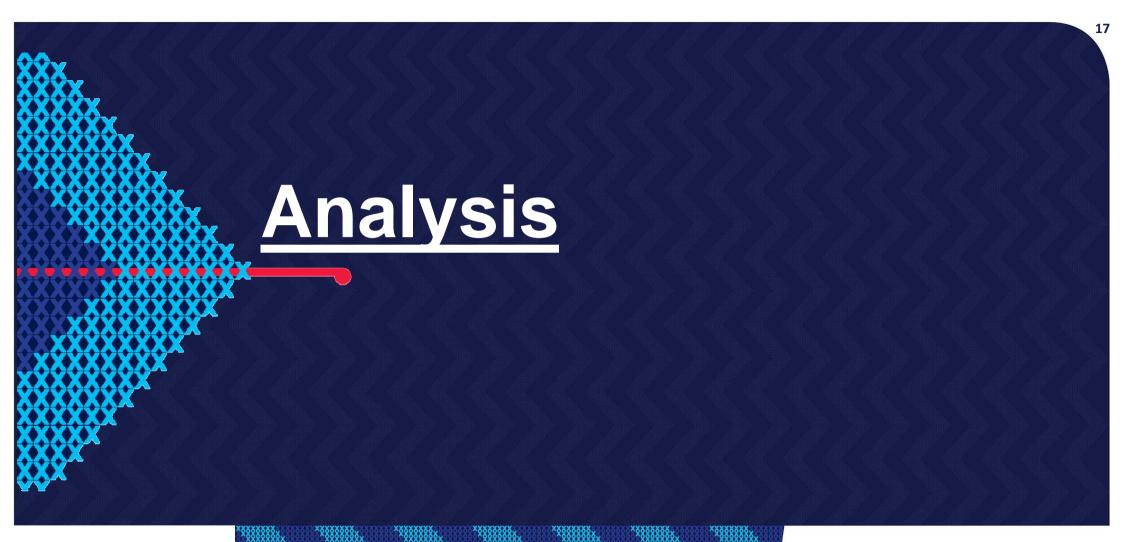
Dimilarity

- > Youth related
- > Repeat calls













Crime Science & Criminology Theory

ANALYSIS

Rational Choice Theory

Opportunities for crime




Routine Activity Theory

Lack of handler

Crime Pattern Theory

Crime enablers, attractors and generators








Problem Definition

ANALYSIS

Disengaged youth congregating and living in Jollie Street are causing disorder in Linwood between the hours of 2 pm and 6 pm across all days of the week.







Effect of Childhood Experiences

ANALYSIS

Adverse Childhood Experiences (ACES's)



Toxic Stress



Abuse




Neglect

Whānau – family in the widest sense

Whanaungatanga – relationships





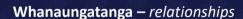


Thematic Analysis

ANALYSIS

Cortical Limbic Midbrain Brainstem Bruce Perry's Neurosequential Model

Whānau – family in the widest sense



Protective Factors



Early Childhood Education




> Safer Communities



Social Connections








Different Approach to Policing

ANALYSIS

You cannot arrest your way out of intergenerational crime.








Poverty, deprivation and an absence of equity were leading youth into a life of crime within the Linwood area, and specifically Jollie Street.











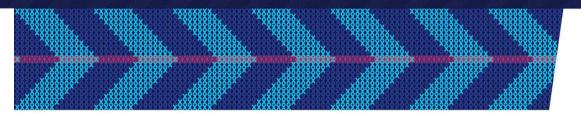
Traditional Response

RESPONSE

Initial Approach

- Offender management
- Disorderly youth
- Thefts, assaults and intimidation
- Crime prevention through
 Environmental Design (CPTED)
- Window washing bylaw







Collaborative Response

RESPONSE


Teamed Up Approach

- Partnership
- Trust and confidence
- Feel safe, be safe
- Hearts and minds
- Collaborative capacity
- Innovation

Whānau – family in the widest sense

Whanaungatanga – relationships

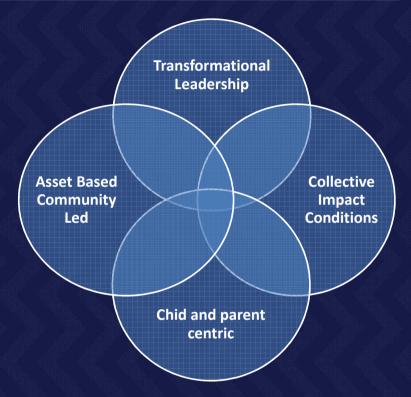






You Matter To Us Framework

RESPONSE




Whānau – family in the widest sense

Whanaungatanga – relationships

- Collective Impact
- Transformational leadership
- Asset based community led development (ABCD)
- Child and parent centric
- Key risks







Dual Response

RESPONSE

Prevention First

PREVENTION FIRST MODEL TAKING EVERY OPPORTUNITY TO PREVENT HARM TARGET THE DRIVERS OF DEMAND PEOPLE MINDSET DEPLOY TO BEAT DEMAND PARTNERSHIPS

Whānau – family in the widest sense




Whanaungatanga – relationships

Asset Based Community Led Development









The Jollie Street Hub

RESPONSE



Whānau – family in the widest sense

Whanaungatanga – relationships

A Better Understanding

- Meeting with residents
- Connecting with families
- 20 70 children and parents
- Whānau hui (meetings)
- Shame of poverty
- Truancy and youth crime







The Jollie Street Hub

RESPONSE


Community Engagement

- Common themes
- Hub days
- Inherent distrust
- Building trust
- Community garden

Whānau – family in the widest sense

Whanaungatanga – relationships







Castle Hill Trip

RESPONSE






Equity of Experience

- Connecting whānau
- Ngāi Tahu (iwi/tribe)
- Substantiating hypothesis
- Identity and belonging

Whānau – family in the widest sense

Whanaungatanga – relationships








Prevention First Response

RESPONSE

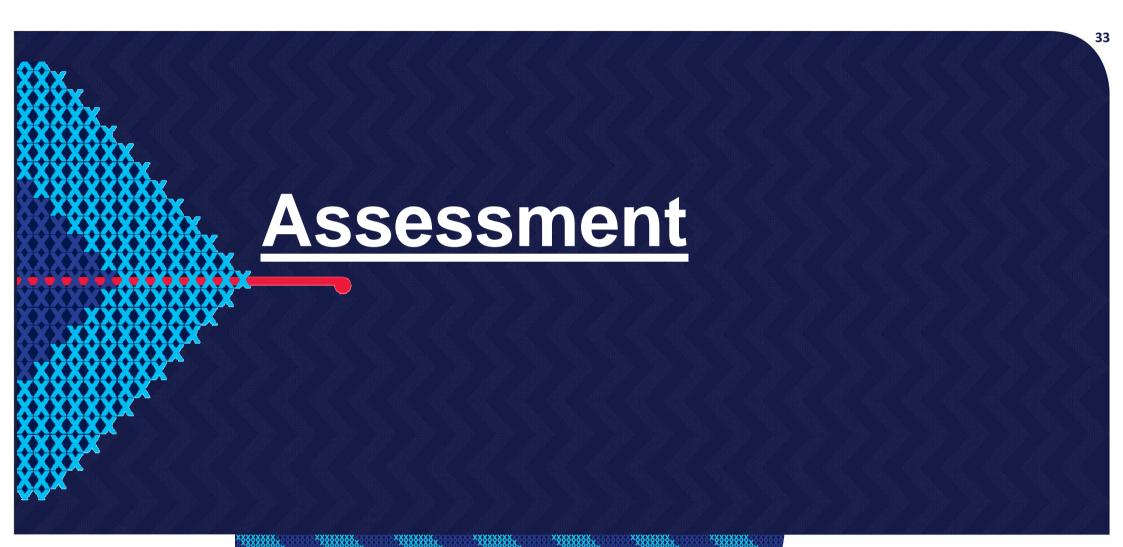
Addressing Causation

- Drivers of demand
- Targeting youth
- Deploy to demand
- Worked alongside family
- Increased trust and confidence
- Teamed up response





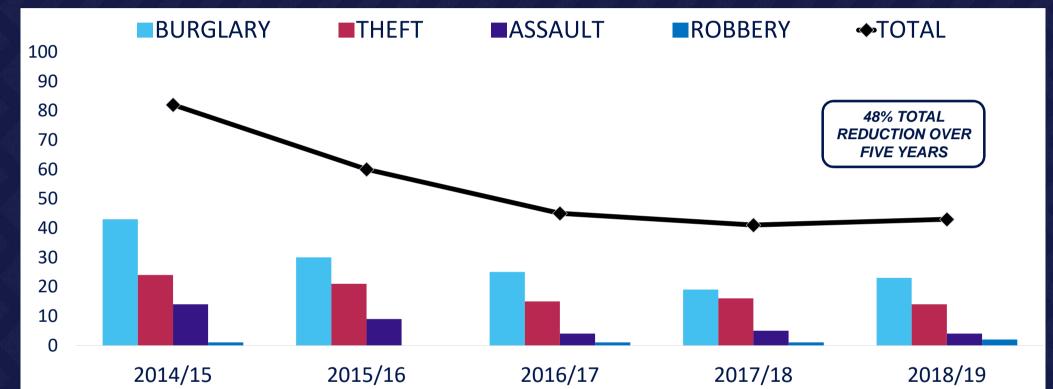









Jollie Street Victimisations

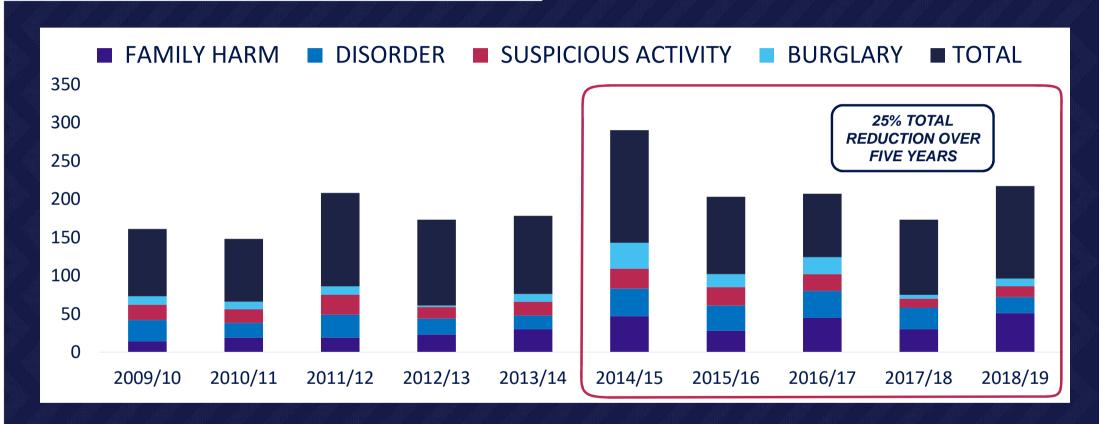









Jollie Street Calls for Service

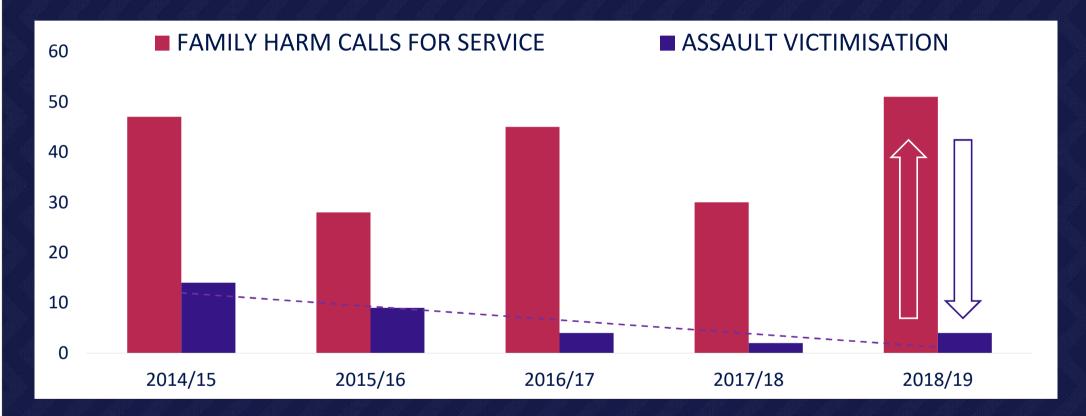









Jollie Street Family Harm & Assault









Different Impact Measures

ASSESSMENT

Investment, Resourcing and Benefits

- \$89 Police investment per household
- 150 frontline hours redeployed
- 40% reduction in NZP cost of CFS




The Cost of Doing Nothing

4 Risk Indicators \$ 270,800

No Indicators

\$ 33,100







Results of NEST Survey (2018)

In 2015 16% of Respondents felt safe

In 2018 85% of Respondents feel safe

ASSESSMENT


"All the trouble and gangs have moved out, because of the street clean up I think."

"This is the best it has been since we have been here."

> "No issues, it used to be a bad street years and years ago but not now."

"Know my
neighbours, we
keep an eye out for
each other."







Displacement


Prestore Rd Prestore Rd Prestore Rd Prestore Rd Parklands Waimarr Rashin Rashin

ASSESSMENT

Riselaw Street Control Area

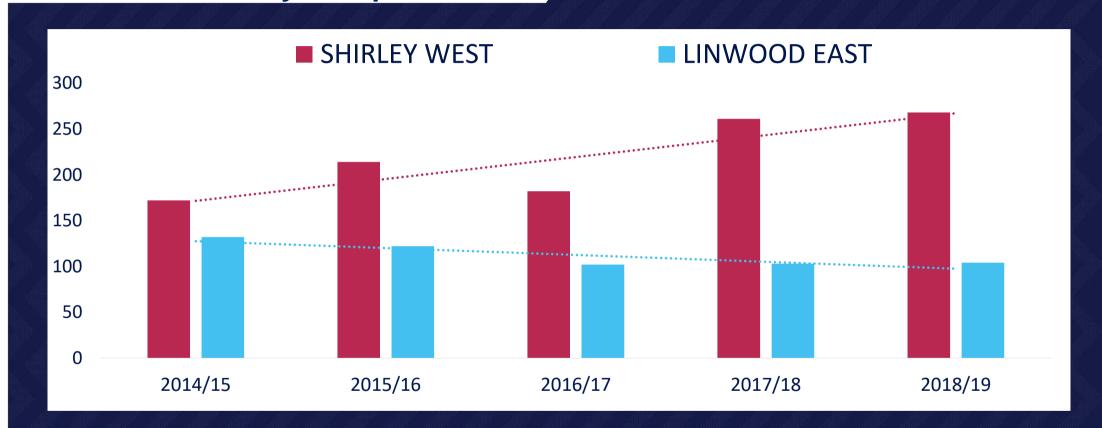
- Similar demographics
- Close to mall and schools
- 8/10 deprivation rating
- High proportion of social housing
- Increase in calls for service
- Increase in victimisations








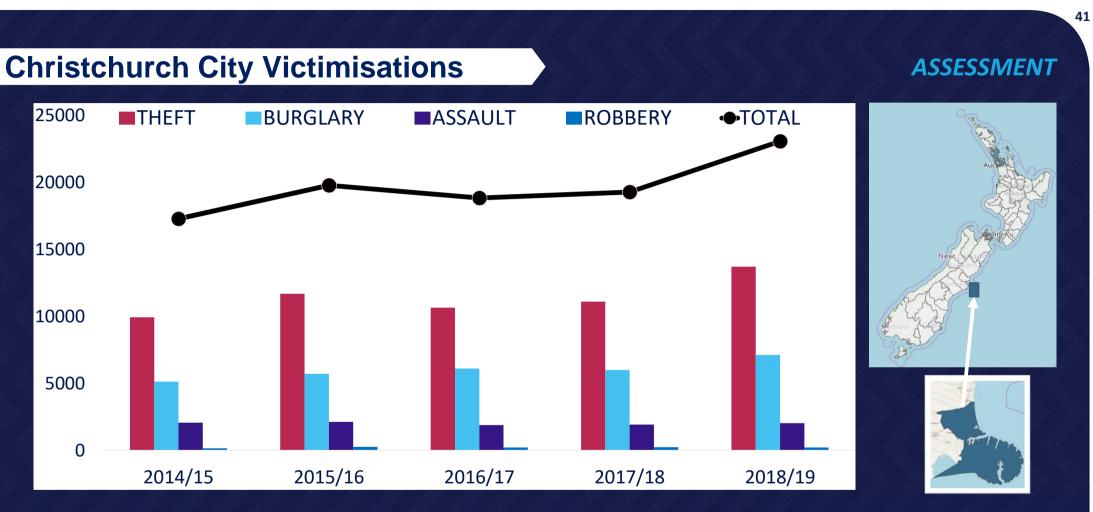
Linwood vs. Shirley Comparison










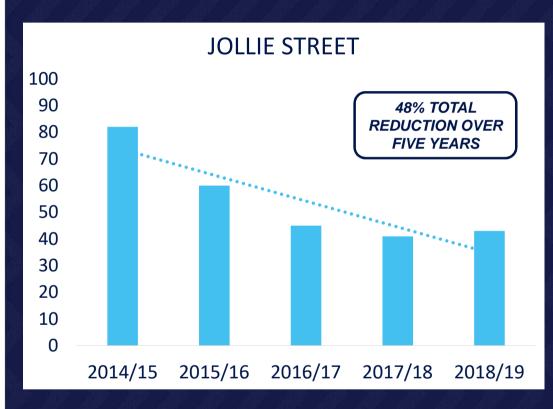


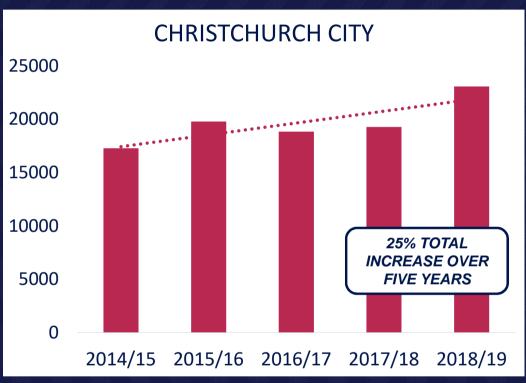







Victimisation Comparison











Collective Outcomes

ASSESSMENT


Building Protective Factors

- ACE's mitigated
- 22 children engaged in education
- Networks developed
- Impact on deprivation

Whānau – family in the widest sense

Whanaungatanga – relationships







You Matter To Us

2015 – 2016 Collaborative Capacity



ECE Services



NZ Police & MOE



Agency/Organisation
Partners

2016 - 2018 Collective Action



Neighbourhood Hub



Early Childhood
Education Services
(ECE)

2019 Collective Outcomes



Decrease in Victimisation



Respondents feel sale compared with 16% in 2014/15 25%

Reduction in calls for service



Children not enrolled in ECE identified as now enrolled in education

ASSESSMENT

2019 Sustainability




Whānau Leads



Kids Hub








"Poverty is multi-dimensional; it has both physical and emotional aspects, and at it's core it is about unacceptable hardship. Poverty is unacceptable. We have a moral imperative to do something about it."

Keiran Madden – The Heart of Poverty





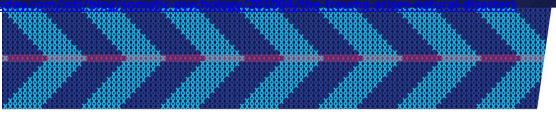


References

- Centre on the Developing Child Harvard University. Toxic stress. Retrieved (April) 2019 from: https://developingchild.harvard.edu/science/key-concepts/toxic-stress/
- Characteristics of Children at Risk. The NZ Treasury. Retrieved May 2019 from https://treasury.govt.nz/sites/default/files/2016-02/ap16-01-infographic.pdf
- Christchurch City Council. Linwood Ward. Population Data. Retrieved (2019) from: https://www.ccc.govt.nz/culture-and-community/christchurch/statistics-and-facts/community-profiles/linwood-central-heathcote/linwood-ward
- Linwood Ward; Christchurch City Council. Retrieved (May) 2019 from:

 https://www.google.com/search?rlz=1C1GCEA enNZ812NZ812&q=deprivation+index+score+(2013)+1077+for+Linwood+NZ&tbm=isch&source=univ&safe=active&sa=2&buse=2ahUKEwj8yq32rL3jAhWz7HMBHX8bDrQQsAR6BAgJEAE&biw=1163&bih=676#imgrc=mJP5wxEdaEgZBM:
- Clarke, R and Eck, J. (2003). Become a Problem Solving Crime Analyst: In 55 Small Steps. Jill Dando Institute of Crime Science.
- Harrison, R., Blickem, C., Lamb, J., Kirk, S & Vassilev, I. (2019). Asset Based Community Development: Narratives, Practice and Conditions of possibility A qualitative study with community practitioners. *SAGE Open Journal*, *9*(1), 1-11. DOI: 10.1177/2158244018823081
- Harrison, R., Blickem, C., Lamb, J., Kirk, S & Vassilev, I. (2019). Asset Based Community Development: Narratives, Practice and Conditions of possibility A qualitative study with community practitioners. *SAGE Open Journal*, *9*(1), 1-11. DOI: 10.1177/2158244018823081
- Madden, K. The Heart of Poverty. Retrieved from: http://img.scoop.co.nz/media/pdfs/1407/Maxim_Institute_Poverty_Issues_Paper.pdf
- Moffitt.T, et al. A gradient of childhood self-control predicts health, wealth, and public safety. Retrieved (May) 2019 from: https://www.pnas.org/content/pnas/108/7/2693.full.pdf?fbclid=lwAR2UEEIh6jlJ_gCAio684CM4RtQiSfdvP84Jfymc9OTbyFAbH6HCdt7XT8A
- Poverty, Stress, and Brain Development: New Directions for Prevention and Intervention retrieved (April) 2019 from: https://www.ncbi.nlm.nih.gov/pmc/articles/PMC5765853/
- [Retraumatization--a conceptional approach]. Retrieved April 15 2019 from: https://www.ncbi.nlm.nih.gov/pubmed/20301050
- Scottish Public Health Network (ScotPHN) 'Polishing the Diamonds' Addressing Adverse Childhood Experiences in Scotland. Retrieved (April) 2019 from: https://www.scotphn.net/wp-content/uploads/2016/05/2016 05 26-ACE-Report-Final2.pdf
- Socioeconomic Deprivation Indexes: NZ Dep% NZiDep, Department of Public Health. Retrieved April 14 2019 from:
- The Trauma That Arises from Natural Disasters: Natural disasters often result in mass cases of PTSD for survivors. Retrieved April 15 2019 from:







Contact details:

Senior Sergeant Mike Kingston – New Zealand Police

Phone: +64 211911359

Email: Michael.Kingston@police.govt.nz


Jan Dobson

Senior Project Lead Joint Venture & YMTU Lead – Ministry of Education

Phone: +64 275720652

Email: Jan.Dobson@education.govt.nz







47